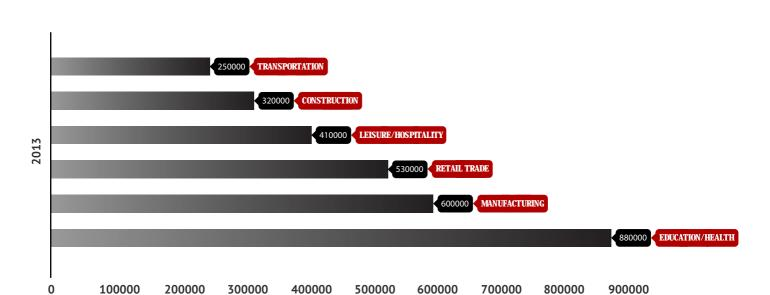


Common Plant Injuries



Injuries by Industry

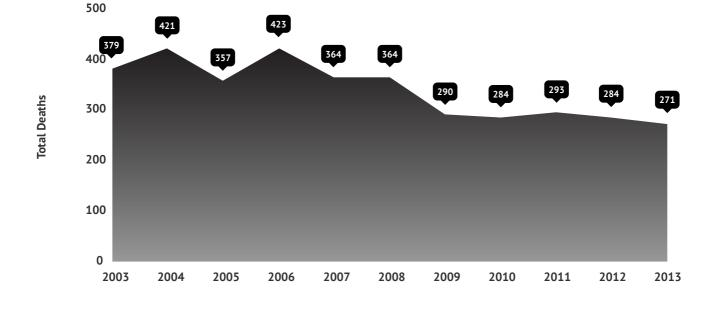
Top 6 Industries



Total Number of Injuries

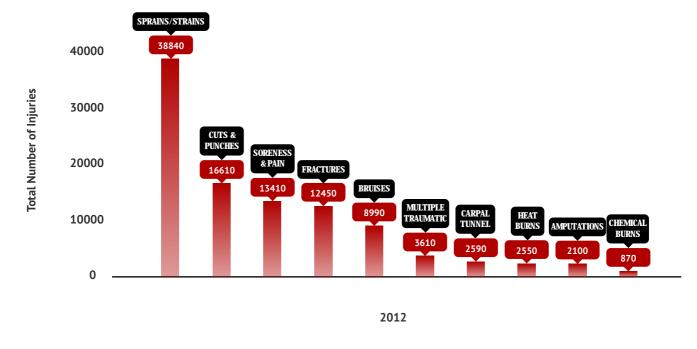
Manufacturing Industry Total Injury Related Deaths

2003 – 2013



Top 10 Injuries

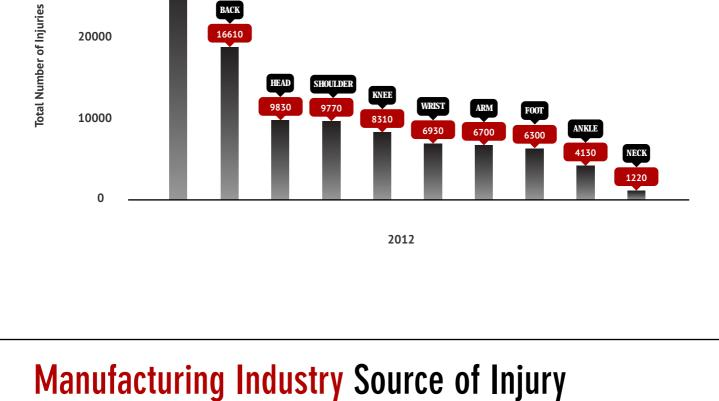
Manufacturing Industry Nature of Injury



Top 10 Parts of Body

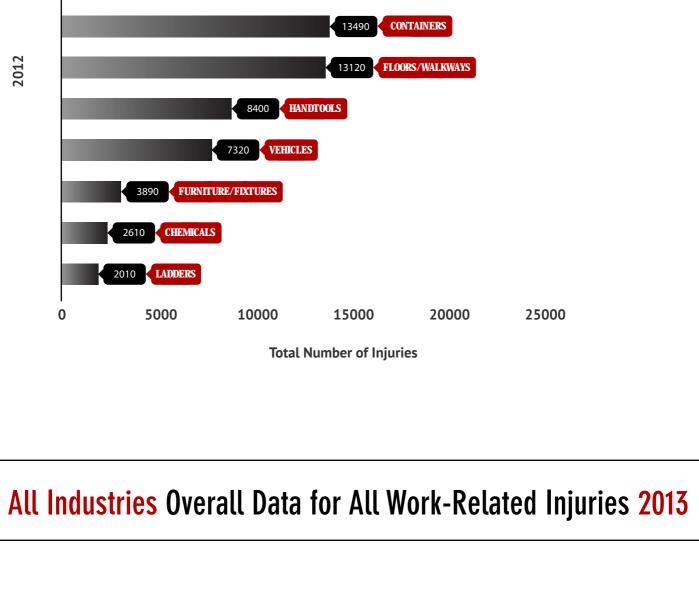
Manufacturing Industry Part of Body Affected

30000 28430



23260

Top 10 Sources



\$206 Billion \$42,000 Total Cost in 2013 Due to Work Injury Cost Per Medically Consulted Injury

\$60,000,000

Days Lost Due to Injury

References

\$1,450,000

Cost Per Death


PARTS/MATERIALS


20870 WORKER POSITION

MACHINERY

15500

Bureau of Labor Statistics, Work-Related Fatalities, Injuries and Illnesses National Safety Council Injury Facts 2015 Edition





Hard-Working Gear

MCR

Hard Work Demands

When it comes to personal protective equipment and complying with OSHA regulations, we've got you covered.

40 years of experience as a leader in the field of personal protective equipment (PPE).

We Protect People!

For more information about our products see our website at www.mcrsafety.com or give us a call at 800-955-6887. You can find a distributor near you or request a catalog.